

Research Article

A Novel One-Pot and One-Step Microwave-Assisted Cyclization-Methylation Reaction of Amino Alcohols and Acetylated Derivatives with Dimethyl Carbonate and TBAC

Adrián Ochoa-Terán,¹ Leticia Guerrero,² and Ignacio A. Rivero¹

¹ Centro de Graduados e Investigación en Química del Instituto Tecnológico de Tijuana, Boulevard Alberto Limón Padilla S/N 22510 Tijuana, BC, Mexico

² Área de Ciencias Básicas e Ingenierías, Universidad Autónoma de Nayarit, Cd. de la Cultura Amado Nervo S/N 63190 Tepic, Nay, Mexico

Correspondence should be addressed to Leticia Guerrero; lguerrer@uan.edu.mx

Received 12 April 2014; Revised 19 August 2014; Accepted 20 August 2014; Published 14 October 2014

Academic Editor: Antal Tungler

Copyright © 2014 Adrián Ochoa-Terán et al. This is an open access article distributed under the Creative Commons Attribution License, which permits unrestricted use, distribution, and reproduction in any medium, provided the original work is properly cited.

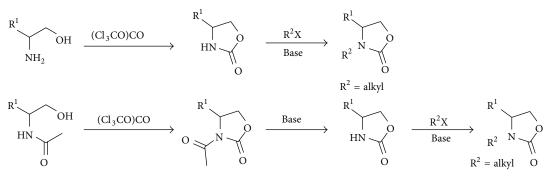
A simple and efficient microwave-assisted methodology for the synthesis of 4-substituted-3-methyl-1,3-oxazolidin-2-ones from amino alcohols catalyzed by a ionic liquid was developed. This novel one-pot and one-step cyclization-methylation reaction represents an easier and faster method than any other reported protocols that can be used to obtain the desired products in good yields and high purity. Applying microwave irradiation at 130°C in the presence of TBAC, dimethyl carbonate acts simultaneously as carbonylating and methylating agent and surprisingly promotes an *in situ* basic trans esterification when a *N*-acetylated amino alcohol is used as starting material. Furthermore, dimethyl carbonate worked better than diethyl carbonate in performing this reaction.

1. Introduction

In general, amino alcohols are readily available by reduction of an α -aminoacid and are important precursors in the synthesis of 1,3-oxazolidin-2-ones [1-6]. Phenylalaninederived aminoalcohols, phenylglycine, and valine, among others, are used for the preparation of commercially important 1,3-oxazolidin-2-one chiral auxiliaries. In this context, a large number of reagents have been used in the presence of amino alcohols to synthesize 1,3-oxazolidin-2-ones. Early methods are focused to employ phosgene in reactions with amino alcohols [7–9]. Other early efforts toward the synthesis of 1,3-oxazolidin-2-ones consist in the fusion of urea with the amino alcohols above their melting points [10–12]. Cyclization with tosyl chloride can be achieved with N-methylated Boc amino alcohol derivatives [13]. More recently, with the decreasing use of phosgene, an efficient synthesis of 1,3-oxazolidin-2-ones from diethyl carbonate (DEC) has become prevalent [3, 14, 15].

In general, the preparation of 4-substituted-N-alkyloxazolidin-2-ones is achieved through a two steps sequence, that is, the carbonylation of 1,2-amino alcohols or N-acetylated amino alcohols with phosgene or triphosgene, followed by the N-alkylation of the resulting 1,3-oxazolidin-2-one with an alkyl halide ($\mathbb{R}^2 X$) or a basic deacetylation and alkylation (Scheme 1).

These procedures are not ecofriendly due to risks associated with toxic and corrosive reagents, such as phosgene and carcinogenic alkyl halides. A safer, easier, and ecofriendly alternative can be conceived with the use of nontoxic dimethyl carbonate (DMC). There are only a few examples where dimethyl carbonate simultaneously acts as carbonylating and alkylating agent. Among them, the case of oximes with an α -CH₂ group for the synthesis of 3-methyl-4,5-disubstituted-4-oxazolin-2-ones [16]. More recently, the preparation of *N*-methylbenzoxazol-2-ones from *o*-aminophenol and dimethyl carbonate with catalytic



SCHEME 1: Conventional procedures in the synthesis of 4-substituted N-alkyl-1,3-oxazolidin-2-ones.

 $Pb(AcO)_2$ or from *o*-aminophenol and dialkyl carbonates with catalytic K_2CO_3 has been reported [17, 18].

Recently, significant progress has been made in the application of ionic liquids as new kind of green solvents. Their unique chemical and physical properties have attracted their use as organic catalysts and many catalytic reactions proceeded in ionic liquids with excellent performance [19–23]. Recently, the using of ionic liquids for cycloaddition of CO_2 to epoxides to produce cyclic carbonates has been extensively studied [24, 25].

In addition, microwave irradiation has been employed for the promotion of a variety of organic transformations leading to faster and cleaner reactions compared with conventional heating [26-28]. Pawelczyk and Zaprutko reported a two-step protocol for the synthesis of N-alkyl 1,3-oxazolidin-2-ones under microwave irradiation [29]. First, the 1,3-oxazolidin-2-one derived from racemic 2-amino-1propanol was prepared in 78% yield under classical conditions using DMC and sodium methoxide. Microwaveassisted reaction conditions were attempted to explore the possibility of increasing the chemical yield, however, only unsuccessful results were observed. Then, the 1,3-oxazolidin-2-one was N-alkylated using K₂CO₃, KOH and a catalytic amount of TBAB (10% molar) as a phase transfer catalyst. The product was obtained in 54% yield after irradiation for 4 min with 450 W power of microwaves. Since the use of both ionic liquid and microwaves for organic transformations is not a widely used strategy, we decided to test whether there is any advantage for this approach in the synthesis of N-alkyl-1,3oxazolidin-2-ones using alkyl carbonates and TBAC under microwave irradiation.

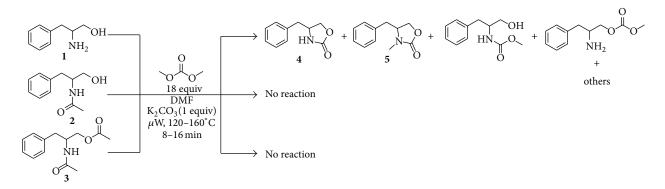
To the best of our knowledge, it has not been previously reported any studies to examine the use of TBAC as catalyst for the synthesis of *N*-alkyl-1,3-oxazolidin-2-ones from 1,2amino alcohols and mono and diacetylated amino alcohols and dialkyl carbonates. Herein we report an efficient and novel synthesis of 4-substituted *N*-methyloxazolidin-2-ones where DMC acts as both carbonylating and alkylating agent in the presence of TBAC. This protocol exploits an unusual simultaneous cyclization-methylation using ionic liquids catalyst and microwave irradiation. Mono- and diacetylated amino alcohols are used in the cyclization-deacetylationmethylation process giving the desired products in excellent yields.

2. Results and Discussion

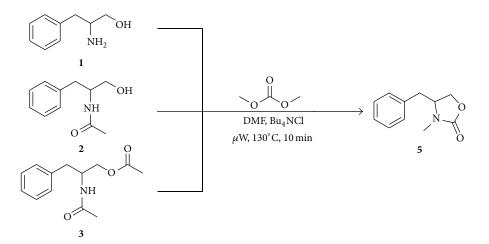
Recently, our research group reported that DMC acts as both carbonylating and alkylating agent in the synthesis of 1-alkyl-2,4-quinazolinediones from 2-aminobenzamides, mediated by a ionic liquid in catalytic amount and microwaves as the energy source [30]. Based on these precedents and continuing with our research interest, we considered ionic liquids as a potential catalyst into the reaction of 1,2aminoalcohols with DMC to form 4-substituted 3-methyl-1,3-oxazolidin-2-ones. It was also decided to work with Nacetylated amino alcohols in order to obtain N-acetylated 1,3-oxazolidin-2-ones. Initial experiments were carried out using DL-phenylalaninol (1), N-(1-Hydroxy-3-phenylpropan-2-yl)acetamine (2) or 2-acetamido-3-phenylpropyl acetate (3) with DMC (18 equivalents) and K_2CO_3 (1 equivalent) in N,N-dimethylformamide (DMF) and were heated under microwave irradiation at 120°C, 140°C and 160°C during 8 to 16 minutes (Scheme 2). In the analysis of crude from substrate 1 made by GC-MS was detected a mixture of products. Considering their molecular weights, compounds 4 (177 amu) and 5 (191 amu) werefound to be part of the mixture into a ratio of 1:2 approximately. But the most abundant compounds were the carbamate and carbontate (209 amu) regioisomeric intermediates leading the synthesis of 4 and 5 in a 1:1 ratio approximately. For the mono and diacetylated aminoalcohols (2 and 3) no products were detected.

Experiments carried out under the same reaction conditions were also performed in the presence of TBAC instead of K_2CO_3 (Scheme 3). After several tests and reproducibility control, optimal conditions were determined as 130°C and 10 minutes. Surprisingly, only compound 5 was obtained as the product in similar yields for the three substrates. Noteworthy, the amount of TBAC was decreased to 0.2 equivalents in order to determine the potential use of TBAC as an additive. Yields were similar to those obtained with one equivalent. Since good conversions were achieved, clean products were isolated after simple acidic and basic aqueus work-up without further purification.

To investigate the synthetic scope of this reaction, a variety of racemic and enantiopure amino alcohols derived from α -aminoacids were carbonylated and methylated using DMC, 0.2 equivalents of TBAC and DMF as the solvent of choice (Table 1). All the reactions were completed in 10 min and conversions were achieved in a 79–95% yield interval.



SCHEME 2: Reaction of amino alcohols 1, 2, and 3 with DMC and K₂CO₃under microwave irradiation.



SCHEME 3: Reaction of aminoalcohols 1, 2, and 3 with DMC and TBAC under microwave irradiation.

Apparently, there is not racemization during the course of the reaction due to conservation of the optical activity in the products obtained from enantiopure amino alcohols.

The reaction proceeds with high yields using all the starting materials. TBAC and DMC perform efficiently the simultaneous cyclization-methylation in amino alcohols and cyclization-deacetylation-methylation of acetylated amino alcohols under very simple conditions. In the reaction of aminoalcohols **6**, **8**, and **9** a double methylation is carried out due to the presence of the aromatic hydroxyl group in tyrosinol and the indol nitrogen present in tryptophanol.

In order to verify the protocol established using a secondary aminoalcohol, compounds 14 and 15 were tested under established conditions at 130° C and 10 min (Scheme 4) [31]. The reaction product observed in both reactions was the *N*-methyl mephenoxalone (16) showing the versatility of this method. Another important finding was that methyl benzoate was detected by GC-MS on the crude product mixture with 15 (see Supporting Information in Supplementary Information available online at http://dx.doi.org/10.1155/2014/634935) suggesting a trans esterification in the reaction mechanism.

Finally, a similar reaction was conducted using diethyl carbonate (DEC) and DL-phenylalaninol (Scheme 5). Compound 17 was obtained with 48% yield and purification was

anfractuous. Based on these results, it was concluded that the use of DEC is less favorable than DMC for this reaction, even with the presence of TBAC in the reaction media.

In order to establish a reaction mechanism and the function of TBAC and DMF, several modified experiments were performed at 130°C, 10 min, and 200 W using aminoalcohols 1 and 3 as starting materials. As can be seen in Table 2 reaction does not work well using only DMC (entries 1 and 2), when TBAC was included in the reaction compound 5 was obtained in good yields with both aminoalcohols (entries 3 and 4). At this point the needing of TBAC in the reaction was conclusive.

Then, the reaction was performed in absence of TBAC using aminoalcohol 1 (entry 5) and several products were detected by TLC and IR spectrum showed various vibrations for carbonyl group, although the most intense was at 1749 cm^{-1} which corresponds to the carbonyl group of compound 5. The reaction performed with aminoalcohol 3 works better under these conditions and compound 5 was isolated in a 68% yield (entry 6). This result suggested that DMF or its derivate obtained by thermal degradation dimethylamine may be acting as a catalytic species.

On the other hand, it is documented that trialkylamonium salts produce trialkylamines by thermal elimination (Hofmann elimination) that may act as basic catalytic species.

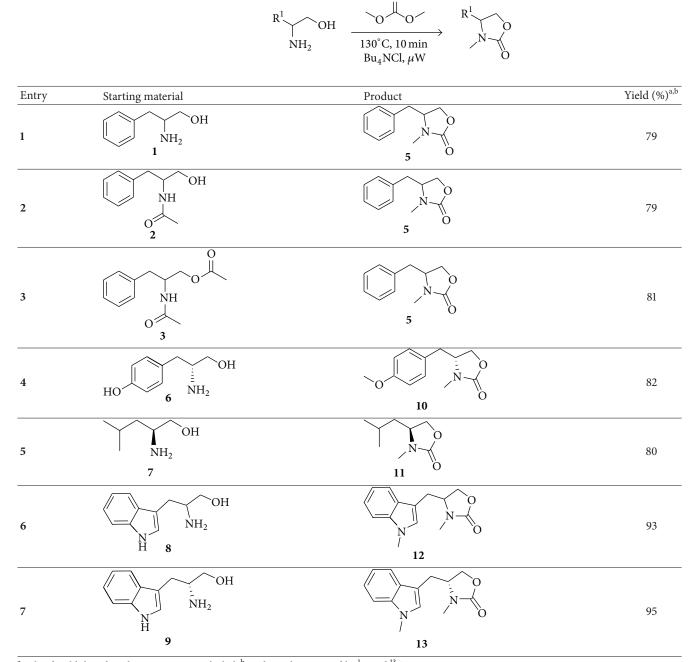


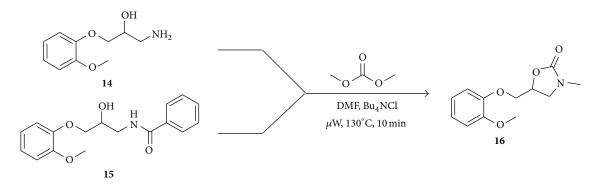
TABLE 1: Synthesis of 4-substituted-3-methyl-1,3-oxazolidin-2-ones.

0

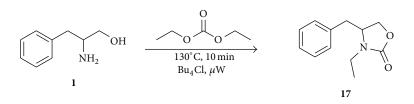
^aIsolated yields based on the starting amino alcohol. ^bProducts characterized by ¹H and ¹³C NMR.

In order to confirm these observations some experiments were made using TEA (1.5 eq) instead TBAC. In presence of DMF the reaction of both aminoalcohols, **1** and **3**, was unsatisfactory (entries 7 and 8). Several compounds were detected by TLC and in the IR spectra of crude product were several vibrations for carbonyl group. In contrast, in absence of DMF the reaction was very clean and the yield of **5** was 84% (entry 9), which is comparable with the obtained using TBAC under the same conditions. Finally, in order to explore the applicability of this method an *N*-alkylated aminoalcohol was utilized to synthesized a *N*-alkyl-1,3-oxazolidin-2-one. The reaction was performed using DMC and TBAC (0.2 eq) (entry 10) and DMC and TEA (1.5 eq) (entry 11) finding excellent results. The product was isolated with high purity from both reactions and yields were quantitative.

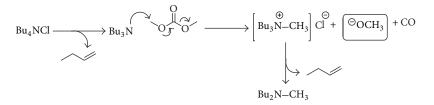
The last results confirmed the formation of tributylamine under conditions in which the reaction is performed. One definitive result was the detection of tributylamine and



SCHEME 4: Reaction of secondary amino alcohols with DMC and TBAC.



SCHEME 5: Microwave reaction of DL-phenylalaninol, DEC, and TBAC.



SCHEME 6: Plausible mechanism for an *in situ* generation of methoxyde ions from TBAC and DMC.

dibutylmethylamine in the reaction mixture using GC-MS. Interestingly, in the analysis of the reaction mixture performed with TEA was detected diethylmethylamine. Also, a TBAC solution was analyzed as blank sample and only tributylamine was detected demonstrating the thermal degradation of TBAC (see Supporting Information).

These results lead us to propose a mechanism where methoxyde ions are generated *in situ* in a two-step process. Fisrt, Hofmann elimination occurs to produce tributylamine. Then tributylamine attacks DMC forming tributylmethylammonium salt, methoxyde ions, and carbon monoxide. Then tributylammonium salt degrades to dibutylmethylamine (Scheme 6).

It is believed that these uncommon reactions proceed through a $B_{\rm AC}2/B_{\rm AL}2$ sequence [18, 32, 33]. A plausible mechanism leading to 4-substituted-3-methyloxazolidin-2-ones is proposed in Scheme 7; TBAC generates a basic environment in the reaction media that favors the nucle-ophilic attack of the amino group to DMC yielding the intermediate I₁ ($B_{\rm AC}2$ reaction), followed by a ring closure to the oxazolidin-2-one I₂ (Step 1). Although the intermediate I₂ is not observed by GC-MS under these reaction conditions, the $B_{\rm AL}2$ *N*-methylation of I₂ must yields the final product (Step 2).

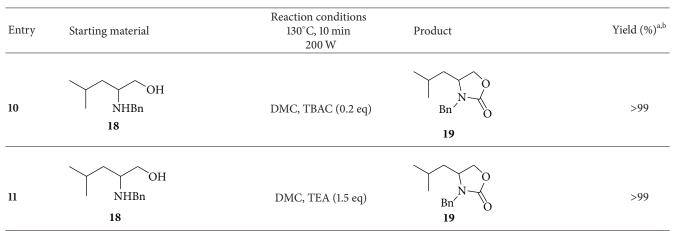
As well, a plausible mechanism starting with a *N*-acetylated aminoalcohol is shown in Scheme 8, here hydroxyl group attacks DMC yielding an unsymmetric carbonate which could be transformed into the 1,3-oxazolidin-2-one via a concerted transition state were an *in situ* basic trans esterification occurs between the methoxyde ions released from DMC and the carbonyl of the *N*-acetylamino group, followed by the intramolecular attack of the amine to the carbonate (Step 1). Then the 1,3-oxazolidin-2-one is *N*-methylated yielding the final product (Step 2). In the reaction mechanism it is proposed that a molecule of ethyl acetate and a molecule of methanol are obtained as byproducts.

In the reaction with a diacetylated aminoalcohol is proposed a transition state were the acetylamide group reacts with the DMC forming an *N*-acetylcarbamate intermediate which subsequently reacts with a methoxyde ion via a trans esterification process, producing an alcohol (Scheme 9). Then, a cyclization occurs by attack of hydroxyl group to the carbamate group forming the *N*-acetyl-1,3-oxazolidin-2-one. Finally, a transesterification process leads the 1,3-oxazolidin-2-one synthesis (Step 1). The 1,3-oxazolidin-2-one is then *N*-methylated, yielding the final product (Step 2). In the proposed reaction mechanism, two molecules of ethyl acetate and methanol are obtained as byproducts.

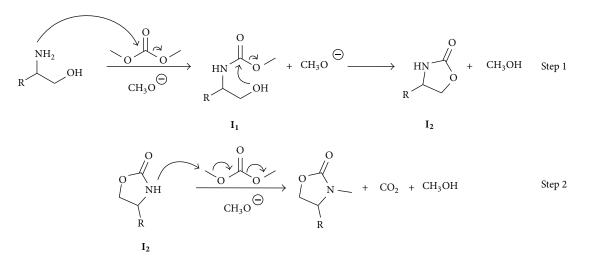
Entry	Starting material	Reaction conditions 130°C, 10 min 200 W	Product	Yield (%) ^{a,b}
1	NH ₂ 1	DMC	Starting material + other unidentified products	_
2	O NH O 3	DMC	Only starting material	_
3	NH ₂ 1	DMC, TBAC (0.2 eq)		74
4		DMC, TBAC (0.2 eq)		69
5	NH ₂ 1	DMC, DMF	V V V V V V V V V V	_
6		DMC, DMF		68
7	NH ₂ 1	DMC, DMF, TEA (1.5 eq)	V V V V V V V V V V	_
8		DMC, DMF, TEA (1.5 eq)	Unidentified products	_
9		DMC, TEA (1.5 eq)		84

 TABLE 2: Synthesis of 4-substituted-3-alkyl-1,3-oxazolidin-2-ones under modified conditions.

TABLE 2: Continued.



^aIsolated yields based on the starting amino alcohol. ^bProducts characterized by ¹H and ¹³C NMR.



SCHEME 7: Plausible mechanism for cyclization of amino alcohols using TBAC and DMC.

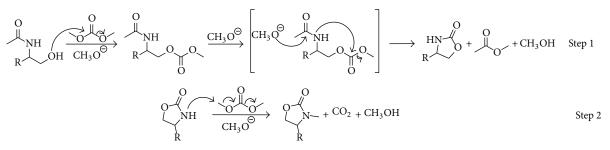
The proposed mechanisms are supported by the following experimental findings: (i) carbamate and carbonate intermediates were detected by GC-MS when reaction was catalyzed with K₂CO₃ and similar intermediates can be formed in the reaction with TBAC as is indicated in Schemes 7, 8, and 9; (ii) tributylamine and dibutylmethylamine were detected by GC-MS when TBAC was used as catalyst and diethylmethylamine when TEA was used; (iii) methyl acetate and methyl benzoate were detected by GC-MS (see Supporting Information) in the crude when a Nbenzoylated amino alcohol and a diacetylated aminoalcohol were used as starting material, providing clear evidence of the trans esterification process and methoxide ions formation during the course of the reaction (Schemes 8 and 9); (iv) when reaction was performed using the diacetylated amino alcohol and NaCl under the same experimental conditions, only starting material was recovered, showing no degradation of DMC by chloride ions or effect of ionic strength.

3. Conclusions

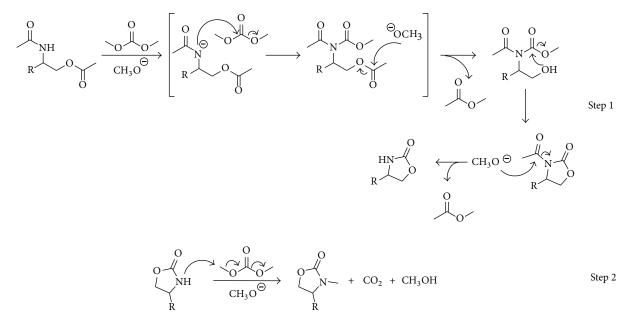
We have developed and optimized an unusual, efficient, and clean cyclization-deacetylation-methylation protocol for the synthesis of 4-susbstituted-3-methyl-1,3-oxazolidin-2ones from a variety of amino alcohols and DMC using TBAC and microwave irradiation. The notable advantages of this method are (a) one step protocol, (b) reproducibility, (c) fast and simple work-up of products purification, (d) low quantities of TBAC with very high yields and purity, and (e) valuable environmental and synthetic advantages are the use of nontoxic compounds and catalyst. Experimental data support our proposal about the *in situ* generation of methoxyde ions and a transesterification process when acetylated amino alcohols are used in the reaction.

4. Experimental

All reagents and solvents were purchased from commercial suppliers and used without further purification.



SCHEME 8: Plausible mechanism for the cyclization of N-acetylated aminoalcohol using TBAC and DMC.



SCHEME 9: Plausible mechanism for the cyclization of adiacetylated aminoalcohol using TBAC and DMC.

¹H-NMR and ¹³C-NMR spectra were recorded at 200 MHz and 50 MHz, respectively, on a spectrometer in CDCl₃ with TMS as internal standard. The microwave experiments were performed in a self-tuning single mode focused synthesizer apparatus. The instrument continuously adjusted the applied voltage to maintain the desired temperature. GC-MS analysis was obtained on a gas chromatographer coupled to a mass selective detector at 70 eV by direct insertion. Infrared (IR) spectra were recorded on a FT-IR 1600 spectrometer.

4.1. General Procedure for Synthesis of 4-Susbtituted-3methyloxazolidin-2-one with DMC. A designed 10 mL pressure-rated vial was charged with aminoalcohol (0.1 g), TBAC (0.2 equiv) or TEA (1.5 equiv), DMC (1 or 2 mL) and with or withhout DMF (1 mL). The vial was sealed and the mixture under stirring was irradiated at 130°C for 10 minutes in the microwave reactor (200 W power level). The resulting mixture was cooled to 25°C and diluted with either CH₂Cl₂ or EtOAc. The organic layer was washed twice with 10% aqueous citric acid, twice with saturated aqueous NaHCO₃, and twice with H₂O. The organic layer was dried over Na₂SO₄, filtered, and concentrated under vacuum to afford the corresponding product. 4-Benzyl-3-ethyloxazolidin-2-one (5). Yellow oil. 79% yield from 1 and 2; 82% yield from 3. FTIR (NaCl): 2917, 1747, 1433, 1031 cm⁻¹. ¹H NMR (CDCl₃, 200 MHz): δ 7.37–7.29 (m, 5H, Ar–H), 4.24–4.11 (m, 1H, CH), 4.01–3.87 (m, 2H, O–CH₂), 3.12 (dd, 1H, *J* = 13.6, 4.4 Hz, Ar–CH₂), 2.88 (s, 3H, N–CH₃), 2.75–2.64 (m, 1H, Ar–CH₂). ¹³C NMR (CDCl₃, 50 MHz): δ 158.4, 135.4, 129.0, 128.9, 127.1, 66.6, 58.3, 38.4, 29.5.

(*R*)-4-(4-methoxybenzyl)-3-methyloxazolidin-2-one (**10**). Colorless oil. 81.8% yield. $[\alpha]_D^{25} = +102.1^{\circ}$ (CH₂Cl₂, *c* 0.90) FTIR (NaCl): 2921, 1751, 1513, 1249 cm⁻¹. ¹H NMR (CDCl₃, 200 MHz): δ 7.09 (d, 2H, *J* = 8.4 Hz, Ar-H), 6.87 (d, 2H, *J* = 8.4 Hz, Ar-H), 4.19 (t, 1H, *J* = 8.2 Hz, CH), 4.02–3.84 (m, 2H, O–CH₂), 3.80 (s, 3H, O–CH₃), 3.07 (dd, 1H, *J* = 13.7, 4.4 Hz, Ar–CH₂), 2.90 (s, 3H, N–CH₃), 2.71–2.60 (m, 1H, Ar–CH₂). ¹³C NMR (CDCl₃, 50 MHz): δ 158.7, 130.0, 127.2, 114.3, 66.6, 58.5, 55.3, 37.5, 29.5.

(S)-4-isobutyl-3-methyloxazolidin-2-one (**11**). Pale yellow oil. 79.6% yield. $[\alpha]_D^{25} = +33.3^{\circ}$ (CH₂Cl₂, *c* 1.21). FTIR (NaCl): 2958, 2927, 1755, 1042 cm⁻¹. ¹H NMR (CDCl₃, 200 MHz): δ 4.40 (t, 1H, *J* = 8.3 Hz, O-CH₂), 3.91 (dd, 1H, *J* = 8.3, 7.3 Hz, N-CH), 3.79–3.62 (m, 1H, O-CH₂), 2.84 (s, 3H, N-CH₃), 1.74–1.56 (m, 2H, CH₂), 1.43–1.31 (m, 1H, CH), 0.98–0.92 (m, 6H, 2CH₃). ¹³C NMR (CDCl₃, 50 MHz): δ 157.6, 67.9, 56.0, 41.4, 29.2, 24.6, 23.6, 22.0.

3-Methyl-4-((1-methyl-1H-indol-3-yl) methyl)oxazolidin-2-one (12). Light brown oil. 93% yield. FTIR (NaCl): 2920, 1748, 1042 cm⁻¹. ¹H NMR (CDCl₃, 200 MHz): δ 7.54–7.49 (m, 1H, Ar–H), 7.33–7.08 (m, 3H, Ar–H), 6.86 (s, 1H, =CH), 4.21–4.08 (m, 1H, N–CH), 4.04–3.91 (m, 2H, O–CH₂), 3.74 (s, 3H, N– CH₃ indol), 3.25 (dd, 1H, *J* = 14.4, 3.1 Hz, –CH₂), 2.95 (s, 3H, N–CH₃), 2.86–2.74 (m, 1H, –CH₂) ppm. ¹³C NMR (CDCl₃, 50 MHz): δ 158.6, 136.9, 127.7, 127.1, 121.9, 119.2, 118.3, 109.5, 107.6, 67.0, 57.4, 32.7, 29.3, 27.7.

(*R*)-3-methyl-4-((1-methyl-1H-indol-3-yl) methyl)oxazolidin-2one (13). Light brown oil. 95% yield. $[\alpha]_{D}^{25} = +31.5^{\circ}$ (CH₂Cl₂, *c* 0.89). FTIR (NaCl): 2920, 1748, 1042 cm⁻¹. ¹H NMR (CDCl₃, 200 MHz): δ 7.54–7.49 (m, 1H, Ar–H), 7.33– 7.08 (m, 3H, Ar–H), 6.86 (s, 1H, =CH), 4.21–4.08 (m, 1H, N– CH), 4.04–3.91 (m, 2H, O–CH₂), 3.74 (s, 3H, N–CH₃ indol), 3.25 (dd, 1H, *J* = 14.4, 3.1 Hz, –CH₂), 2.95 (s, 3H, N–CH₃), 2.86–2.74 (m, 1H, –CH₂) ppm. ¹³C NMR (CDCl₃, 50 MHz): δ 158.6, 136.9, 127.7, 127.1, 121.9, 119.2, 118.3, 109.5, 107.6, 67.0, 57.4, 32.7, 29.3, 27.7.

4-Benzyl-3-ethyloxazolidin-2-one (17). Yellow oil. 48.0% yield. FTIR (NaCl): 2932, 1747, 1423, 1030 cm⁻¹. ¹H NMR (CDCl₃, 200 MHz): δ 7.38–7.14 (m, 5H, Ar–H), 4.18–3.96 (m, 3H), 3.60 (qd, 1H, *J* = 14.7, 7.4 Hz), 3.24–3.07 (m, 2H), 2.74–2.61 (m, 1H), 1.20 (t, 3H, *J* = 7.2 Hz, CH₃). ¹³C NMR (CDCl₃, 50 MHz): δ 135.5, 129.0, 128.9, 127.2, 66.7, 55.7, 38.6, 36.9, 12.7.

4.2. Synthesis of 3-Benzyl-4-isobutyloxazolidin-2-one (19). A designed 10 mL pressure-rated vial was charged with 2-(benzylamino)-4-methylpentan-1-ol (18) (0.1g), TBAC (0.2 equiv) or TEA (1.5 equiv), and DMC (2 mL). The vial was sealed and the mixture under stirring was irradiated at 130°C for 10 minutes in the microwave reactor (200 W power level). The resulting mixture was cooled to 25°C and diluted with either CH₂Cl₂ or EtOAc. The organic layer was washed twice with 10% aqueous citric acid, twice with saturated aqueous NaHCO₃, and twice with H₂O. The organic layer was dried over Na₂SO₄, filtered, and concentrated under vacuum to afford the corresponding product. Colorless oil. >99.0% yield. FTIR (NaCl): 3027, 2957, 1746, 1415, 1252, 1061 cm⁻¹. ¹H NMR $(CDCl_3, 200 \text{ MHz}): \delta$ 7.32 (m, 5H, Ar–H), 4.80 (d, J = 15.2 Hz, 1H), 4.34 (d, J = 8.4 Hz, 1H), 4.07 (d, J = 15.2 Hz, 1H), 3.93 (dd, J = 8.5, 7.0 Hz, 1H), 3.55 (m, 1H), 1.80-1.20(m, 3H), 0.90 (d, J = 6.2 Hz, 3H), 0.79 (d, J = 6.2 Hz, 3H). ¹³C NMR (CDCl₃, 50 MHz): δ 158.6, 136.0, 129.0, 128.4, 128.2, 68.3, 53.0, 46.1, 41.1, 24.7, 23.8, 12.9.

4.3. GC-MS Analytical Conditions. Products **5**, **10–13**, and **17** were analyzed under the following conditions: injector temp: 250°C, detector temp: 280°C, initial oven temp: 70°C, final oven temp: 240°C, oven temp rate: 9°C/min. Column SPB-5, 30 m × 0.25 mm, 0.25 μ m film. A 1 mL/min helium flow was used as mobile phase.

The detection of volatile components in reaction mixture was performed under the following conditions: injector temp: 200°C, detector temp: 280°C, initial oven temp: 45°C during 2 min, final oven temp: 250°C, oven temp rate: 30°C/min. Column 30 m × 0.25 mm, 0.25 μ m film. A 1 mL/min was used as mobile phase.

Conflict of Interests

The authors declare that there is no conflict of interests regarding the publication of this paper.

Acknowledgments

Leticia Guerrero thanks CONACyT for the financial support received for Doctoral Studies (Fellowship no. 176341) and Universidad Autónoma de Nayarit for the support.

References

- A. I. Meyers, D. A. Dickman, and T. R. Bailey, "Asymmetric synthesis of 2-alkylpyrrolidines and piperidines. Synthesis of (+)-metazocine," *Journal of the American Chemical Society*, vol. 107, no. 26, pp. 7974–7978, 1985.
- [2] D. A. Dickman, A. I. Meyers, G. A. Smith, and R. E. Gawley, "Reduction of a-aminoacids: L-Valinol [1-Butanol, 2-amino-3methyl-, (S)-]," *Organic Syntheses*, vol. 7, p. 530, 1990.
- [3] J. R. Gage and D. A. Evans, "(S)-4-(phenylmethyl)-2-oxazolidinone [2-oxazolidinone, 4-(phenylmethyl)-,(S)-]," Organic Syntheses, vol. 68, pp. 77–80, 1990.
- [4] A. Abiko and S. Masamune, "An improved, convenient procedure for reduction of amino acids to aminoalcohols: use of NaBH₄-H₂SO₄," *Tetrahedron Letters*, vol. 33, no. 38, pp. 5517– 5518, 1992.
- [5] E. Nicolas, K. C. Russell, and V. J. Hruby, "Asymmetric 1,4addition of organocuprates to chiral .alpha.,.beta.-unsaturated N-acyl-4-phenyl-2-oxazolidinones: a new approach to the synthesis of chiral .beta.-branched carboxylic acids," *The Journal of Organic Chemistry*, vol. 58, pp. 766–770, 1993.
- [6] D. A. Quagliato, P. M. Andrae, and E. M. Matelan, "Efficient procedure for the reduction of α-amino acids to enantiomerically pure α-methylamines," *Journal of Organic Chemistry*, vol. 65, no. 16, pp. 5037–5042, 2000.
- [7] M. S. Newman and A. Kutner, "New reactions involving alkaline treatment of 3-nitroso-2-oxazolidones," *Journal of the American Chemical Society*, vol. 73, no. 9, pp. 4199–4204, 1951.
- [8] J. B. Hyne, "Nuclear magnetic resonance spectra and configuration. The n.m.r. spectra of diastereoisomeric heterocyclic derivatives of the ephedrines," *Journal of the American Chemical Society*, vol. 81, no. 22, pp. 6058–6061, 1959.
- [9] W. Lubell and H. Rapoport, "Surrogates for chiral aminomalondialdehyde. Synthesis of N-(9-phenylfluoren-9-yl)serinal and N-(9-phenylfluoren-9-yl)vinylglycinal," *Journal of Organic Chemistry*, vol. 54, no. 16, pp. 3824–3831, 1989.
- [10] J. M. Stratton and F. J. Wilson, "146. Some derivatives of dnor-ψ-ephedrine," *Journal of the Chemical Society*, pp. 1133–1138, 1932.
- [11] W. J. Close, "The conformation of the ephedrines," *Journal of Organic Chemistry*, vol. 15, no. 5, pp. 1131–1134, 1950.

- [12] W. J. Close, "Anticonvulsant drugs. IV: some 2-oxazolidones," *Journal of the American Chemical Society*, vol. 73, no. 1, pp. 95– 98, 1951.
- [13] C. Agami, F. Couty, L. Hamon, and O. Venier, "Chiral oxazolidinones from N-boc derivatives of β-amino alcohols. Effect of a N-methyl substituent on reactivity and stereoselectivity," *Tetrahedron Letters*, vol. 34, no. 28, pp. 4509–4512, 1993.
- [14] D. A. Evans and A. E. Weber, "Asymmetric glycine enolate aldol reactions: synthesis of cyclosporin's unusual amino acid, MeBmt," *Journal of the American Chemical Society*, vol. 108, no. 21, pp. 6757–6761, 1986.
- [15] M. G. Organ, Y. V. Bilokin, and S. Bratovanov, "Approach toward the total synthesis of orevactaene, 2: convergent and stereoselective synthesis of the C18-C31 domain of orevactaene: evidence for the relative configuration of the side chain," *Journal* of Organic Chemistry, vol. 67, no. 15, pp. 5176–5183, 2002.
- [16] C. A. Marques, M. Selva, P. Tundo, and F. Montanari, "Reaction of oximes with dimethyl carbonate: a new entry to 3-methyl-4,5-disubstituted-4-oxazolin-2-ones," *Journal of Organic Chemistry*, vol. 58, no. 21, pp. 5765–5770, 1993.
- [17] Y. Fu, T. Baba, and Y. Ono, "Carbonylation of *o*-phenylenediamine and *o*-aminophenol with dimethyl carbonate using lead compounds as catalysts," *Journal of Catalysis*, vol. 197, no. 1, pp. 91–97, 2001.
- [18] M. Selva, "The reaction of dialkyl carbonates with o-aminophenol catalysed by K 2CO3: a novel high-yield synthesis of Nalkylbenzoxazol-2- ones," *Synthesis*, no. 18, pp. 2872–2876, 2003.
- [19] P. Wasserscheid and W. Keim, "Ionic liquids-new "solutions" for transition metal catalysis," *Angewandte Chemie International Edition*, vol. 39, pp. 3772–3789, 2000.
- [20] R. A. Brown, P. Pollet, E. McKoon, C. A. Eckert, C. L. Liotta, and P. G. Jessop, "Asymmetric hydrogenation and catalyst recycling using ionic liquid and supercritical carbon dioxide," *Journal of the American Chemical Society*, vol. 123, no. 6, pp. 1254–1255, 2001.
- [21] R. Sheldon, "Catalytic reactions in ionic liquids," *Chemical Communications*, no. 23, pp. 2399–2407, 2001.
- [22] T. Sima, S. Guo, F. Shi, and Y. Deng, "The syntheses of carbamates from reactions of primary and secondary aliphatic amines with dimethyl carbonate in ionic liquids," *Tetrahedron Letters*, vol. 43, no. 45, pp. 8145–8147, 2002.
- [23] J. Mo, L. Xu, and J. Xiao, "Ionic liquid-promoted, highly regioselective heck arylation of electron-rich olefins by aryl halides," *Journal of the American Chemical Society*, vol. 127, pp. 751–760, 2005.
- [24] J. Sun, S.-I. Fujita, and M. Arai, "Development in the green synthesis of cyclic carbonate from carbon dioxide using ionic liquids," *Journal of Organometallic Chemistry*, vol. 690, no. 15, pp. 3490–3497, 2005.
- [25] H.-Y. Ju, M. D. Manju, D.-W. Park, Y. Choe, and S.-W. Park, "Performance of ionic liquid as catalysts in the synthesis of dimethyl carbonate from ethylene carbonate and methanol," *Reaction Kinetics and Catalysis Letters*, vol. 90, no. 1, pp. 3–9, 2007.
- [26] W.-C. Shieh, S. Dell, and O. Repič, "1,8-Diazabicyclo[5.4.0] undec-7-ene (DBU) and microwave-accelerated green chemistry in methylation of phenols, indoles, and benzimidazoles with dimethyl carbonate," *Organic Letters*, vol. 3, pp. 4279–4281, 2001.
- [27] W.-C. Shieh, S. Dell, and O. Repič, "Large scale microwaveaccelerated esterification of carboxylic acids with dimethyl

carbonate," *Tetrahedron Letters*, vol. 43, no. 32, pp. 5607–5609, 2002.

- [28] R. Leticia Guerrero and I. A. Rivero, "1,2-Dimethylimidazole (DMI) and microwaves in the alkylation of carboxylic acids and phenols with dimethyl and diethyl carbonates," *Arkivoc*, vol. 2008, no. 11, pp. 295–306, 2008.
- [29] A. Pawelczyk and L. Zaprutko, "Microwave assisted synthesis of fragrant jasmone heterocyclic analogues," *European Journal of Medicinal Chemistry*, vol. 41, pp. 586–591, 2006.
- [30] G. R. Leticia and I. A. Rivero, "Reaction of o-aminobenzamides with dialkyl carbonates and ionic liquids: a novel one-pot, highyield, microwave-assisted synthesis of 1-alkylquinazoline-2,4diones," *Journal of the Mexican Chemical Society*, vol. 56, no. 2, pp. 201–206, 2012.
- [31] A. Ochoa-Terán and I. A. Rivero, "New synthesis of mephenoxalone," *Arkivoc*, vol. 2008, no. 2, pp. 235–242, 2008.
- [32] M. Selva, F. Trotta, and P. Tundo, "Esters and orthoesters as alkylating agents at high temperature. Applications to continuous-flow processes," *Journal of the Chemical Society, Perkin Transactions*, vol. 2, pp. 519–522, 1992.
- [33] M. Selva, C. A. Marques, and P. J. Tundo, "Selective monomethylation of arylacetonitriles and methyl arylacetates by dimethylcarbonate," *Journal of the Chemical Society, Perkin Transactions*, vol. 1, pp. 1323–1328, 1994.



International Journal of Medicinal Chemistry







International Journal of Analytical Chemistry



Advances in Physical Chemistry



Journal of Spectroscopy



International Journal of Inorganic Chemistry



Chromatography Research International Theoretical Chemistry







Journal of Applied Chemistry



Bioinorganic Chemistry

and Applications